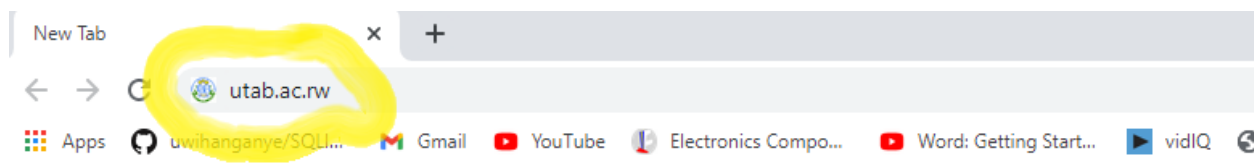
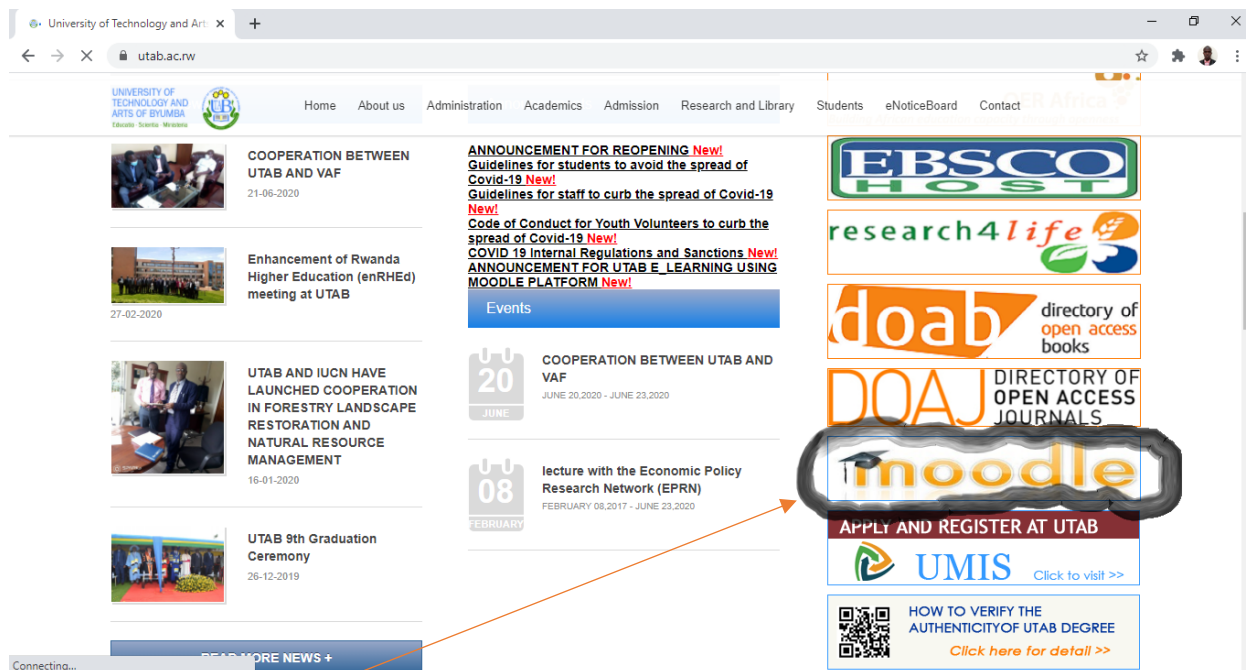


GUIDELINES FOR SUBMITTING ASSIGNMENTS ON MOODLE ELEARNING PLATFORM

Step1: open any browser and go to www.utab.ac.rw



Step2: On right side scroll down and select Moodle



Click on moodle

Step3: Write your registration number and password. If you don't have password contact ICT Team to seek help

Online campus UTAB: Log in to ... x New Tab x +

Not secure | 197.243.0.238:8080/moodle/login/index.php

UNIVERSITY OF TECHNOLOGY AND ARTS OF BYUMBA

Ug10xxxx

Forgotten your username or password?

☒ Remember username

Log in

Log in as a guest

cookies must be enabled in your browser

Some courses may allow guest access

write your Registration number

write your password

Step4: select module where

Dashboard x New Tab x +

Not secure | 197.243.0.238:8080/moodle/my/

UTAB E-LEARNING

MDS PROJECT MANAGEMENT AND OPERATI...

MDS PUBLIC FINANCIAL MANAGEMENT

MDS STRATEGIC PLANNING AND CAPITAL M...

MDS ADVANCED AUDITING NOTES

Course overview

All (except removed from view)

MDS Advanced Accounting 0% complete

MDS ADVANCED AUDITING NOTES 10% complete

MDS ADVANCED FINANCIAL MANAGEMENT 0% complete

MDS AUDITING AND MANAGEMENT CONTROL/MANAGEMENT ... 0% complete

MDS PROJECT MANAGEMENT AND OPERATIONAL RESEARCH 3% complete

MDS PUBLIC FINANCIAL MANAGEMENT 20% complete

MDS STRATEGIC PLANNING AND CAPITAL M...

Tuesday, 15 December 2020

*Activity on Chapter one: Overview on s... 00:00

*STRATEGIC PLANNING AND CAPITAL MARKET...

Add submission

*Activity on Chapter Two: Activities (Incl... 00:00

*STRATEGIC PLANNING AND CAPITAL MARKET...

Add submission

*Activity on Chapter Three: Environment... 00:00

*STRATEGIC PLANNING AND CAPITAL MARKET...

Add submission

*Activity on Chapter Four: Strategic Ma... 00:00

*STRATEGIC PLANNING AND CAPITAL MARKET...

Add submission

*Activity on Chapter Five: Introduction t... 00:00

*STRATEGIC PLANNING AND CAPITAL MARKET...

Add submission

Show 5

Private files

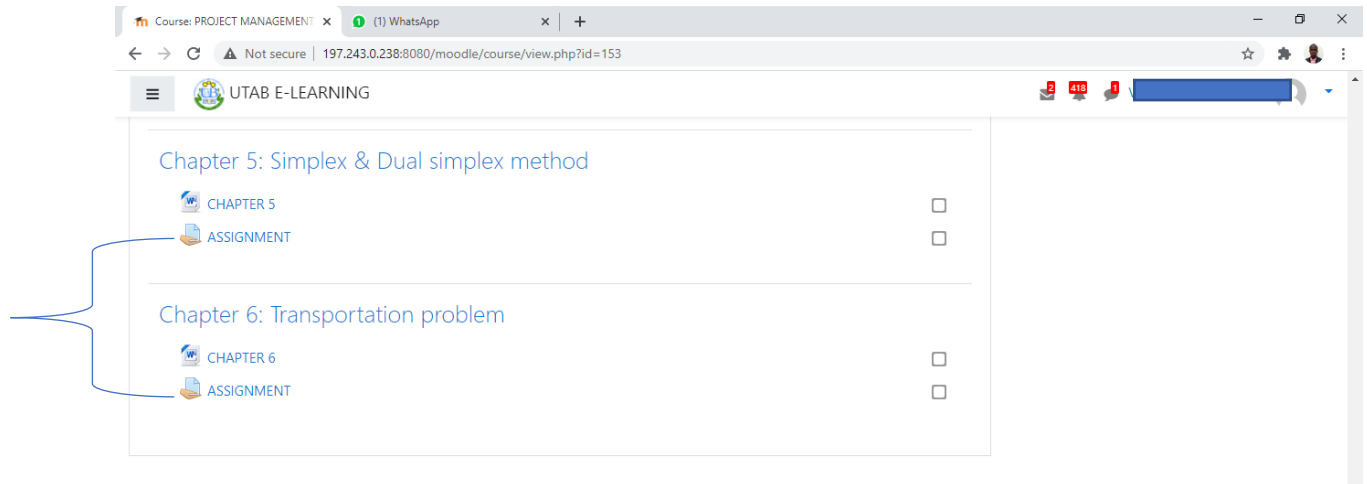
No files available

Manage private files...

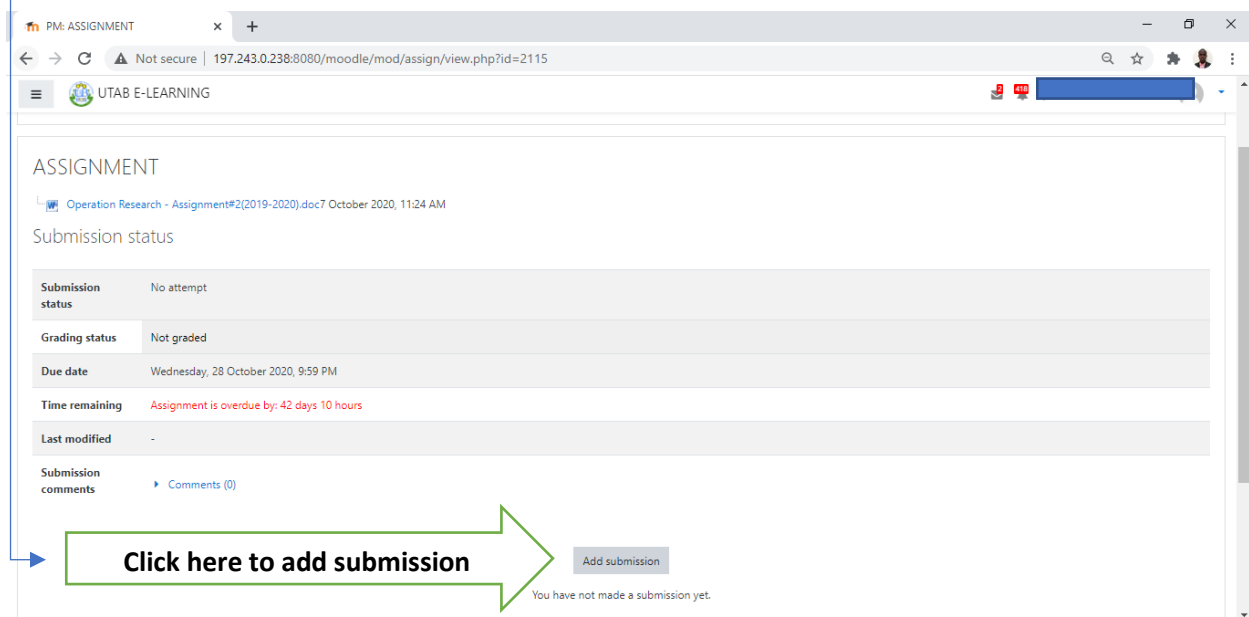
Select module which contain assignment you want to submit

Step4: To submit the assignment you must know the following;

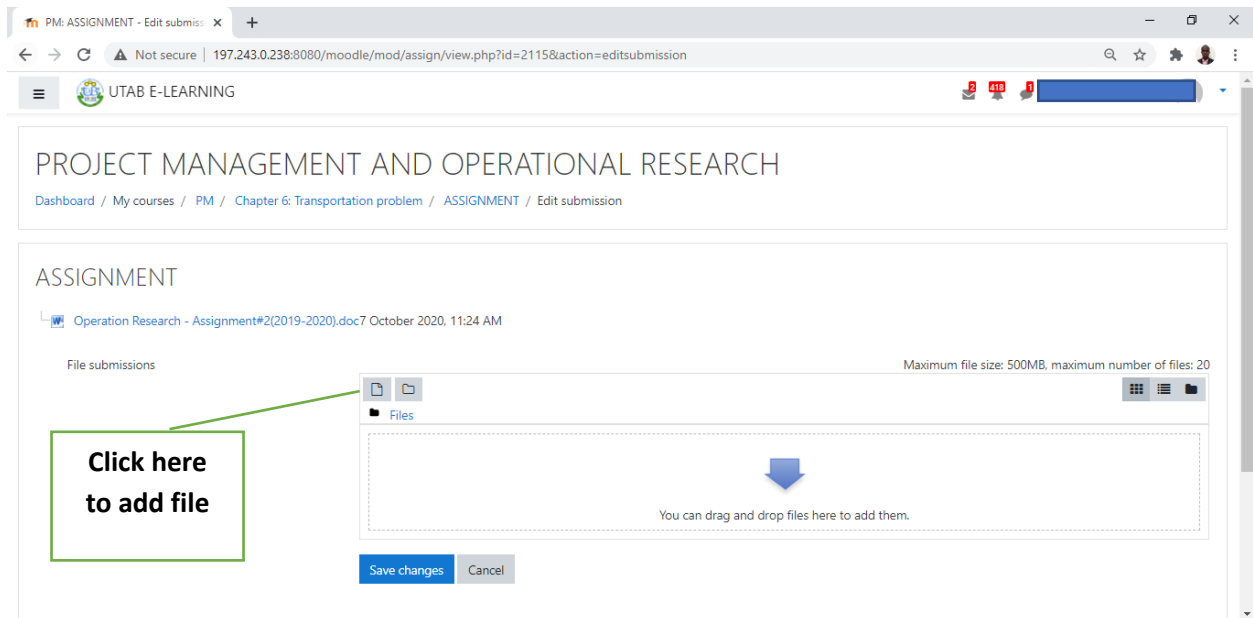
1. Which assignments you are going to submit
2. Where that assignments are located like Module_Name, Unit Title and Chapter where that assignment is located
3. Click on module title which hold assignments you want to submit
4. Scroll down to find the assignment you want to submit under the respective chapter
5. Click on assignments you want to submit



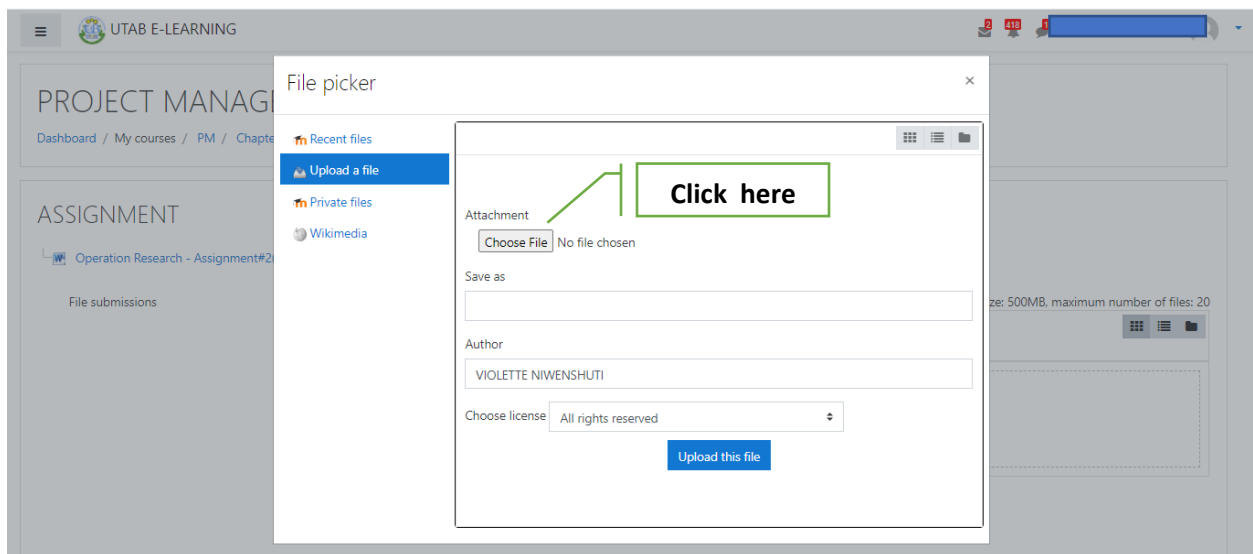
Step5: click add submission



Setp6: Click on file icon



Step6: select upload and click on choose file



Step7: choose where your file is saved and select file you want to submit

Choose the location of your document or file

select name of your document of file

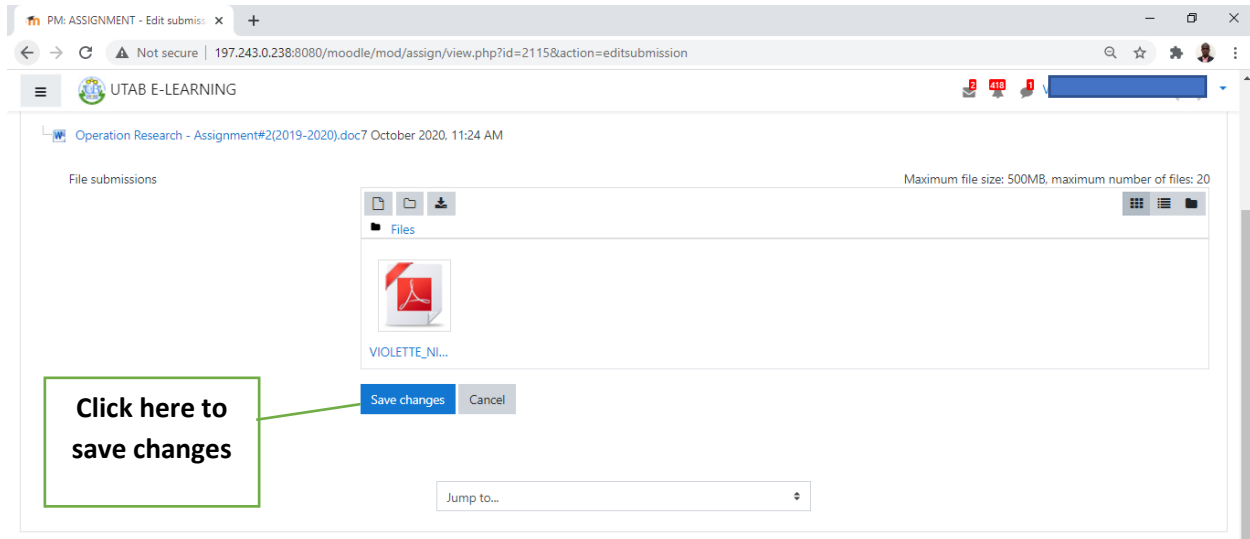
After selecting your file click here

Step8: Rename your file as you wish. You may even use your full name and finally click upload

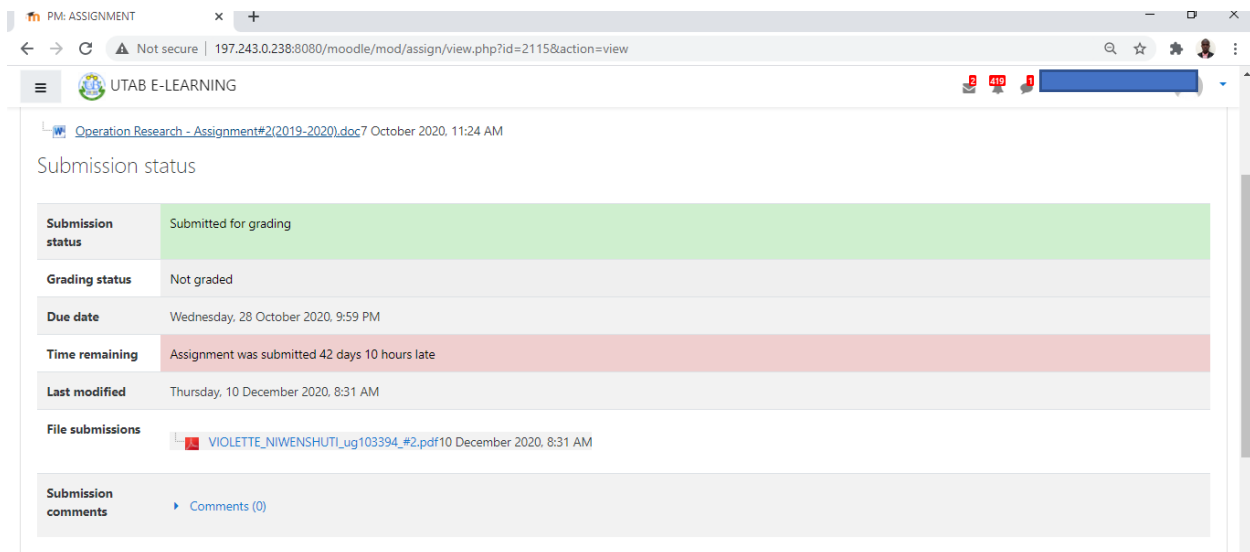
Rename your file by typing new name here

After renaming your file click here

Step9: save changes



Step10: Final step. After saving your change you will see this as indicator which shows you that your assignment is successfully submitted



Thank for follwing this this steps for submitting assingments of moodle elearning platform

We wish success in all your assignment

For any isuues connect UTAB ICT Team